

July 2019 Newsletter

Contributors: Maudrian Burton, Sabit Miah, Nathan Dunton, Sun Kim, Noshin Farzana Chowdhury and Researchers







Information

Bart's BioResource (BBR) news and views is a monthly newsletter that showcases our research recruitment for the different layers of consent (data, biosamples, tissue donation \pm future contact) and our key locations where consenting currently takes place.

The *BBR* newsletter shares information on new sub project developments and also provides patient and staff feedbacks relevant to our research project.

The *BBR* can often support disease specific research projects and questions. If you would like to find out more or have any comments on this newsletter, please contact maudrian.burton1@nhs.net

Access to the project can be obtained by completing the below link

https://redcaphh.c-cloudservices.net/surveys/?s=yzBAF4pBrY



Barts Health NHS Trust

Patient Feedback

"I've undergone lots of tests because my condition is quite rare. For the results to be recycled and used to help others is a very clever idea"

Anonymous participant

"Two different people have spoken to me today about the BioResource and I've already signed up on my last appointment. Is it possible to find this out before approaching me?

Anonymous participant



Staff Feedback



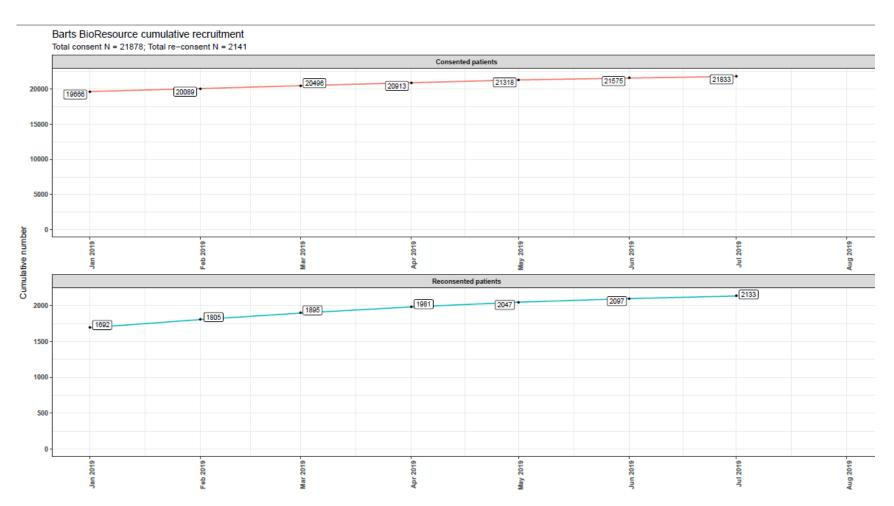
"This is an interesting idea in the long term as it allows researchers to use data, blood and tissue samples for research into disease. Keep up the good work"

Anonymous



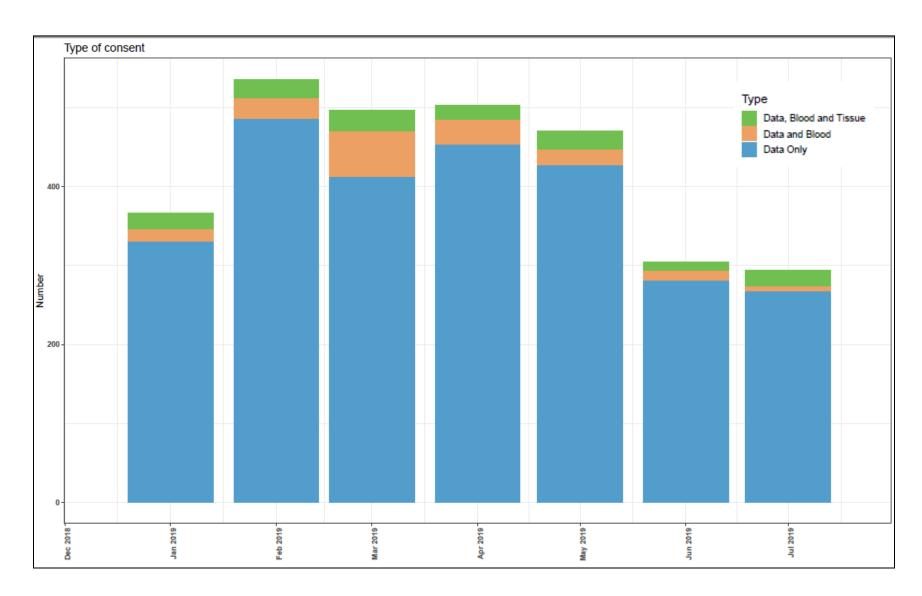
Cumulative Recruitment





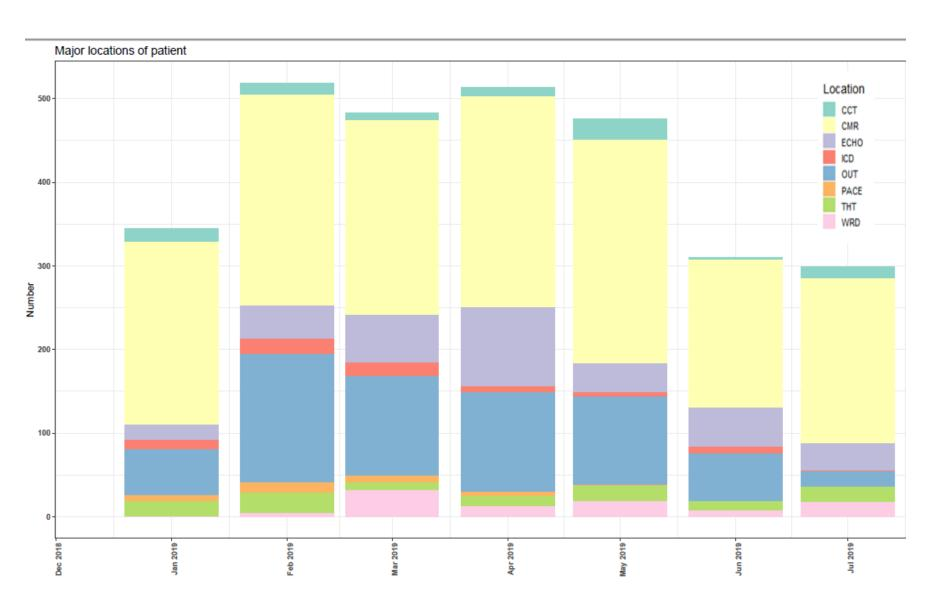
Recruitment to Respective Stratums





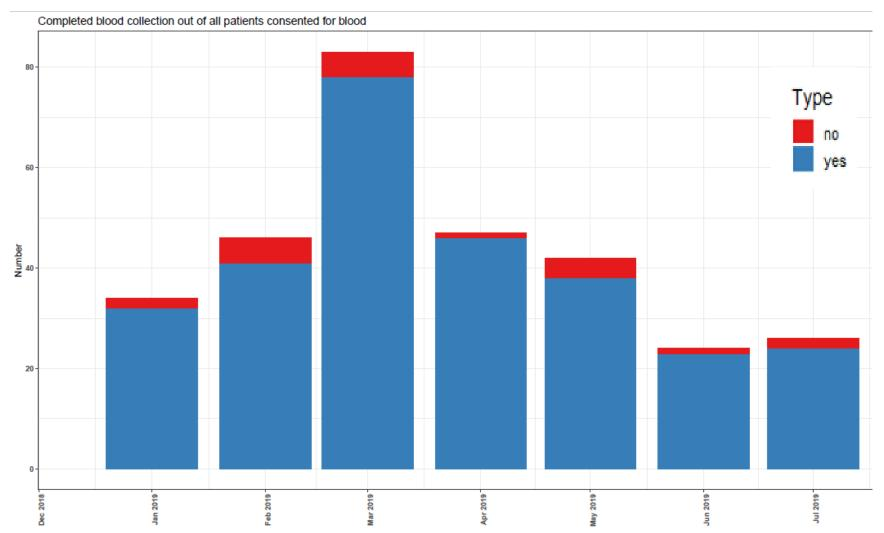
NHS Trust

Location of Patient Recruitment



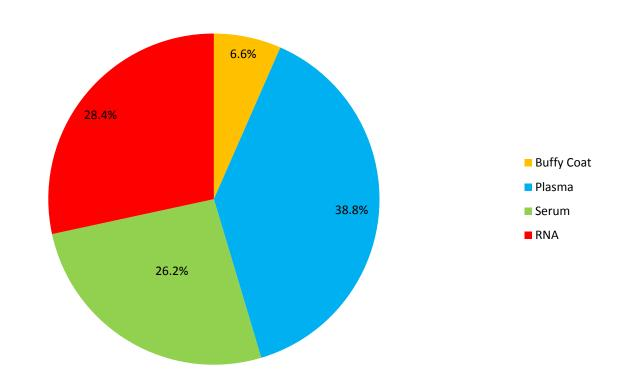


Proportion of Blood Sample Collection



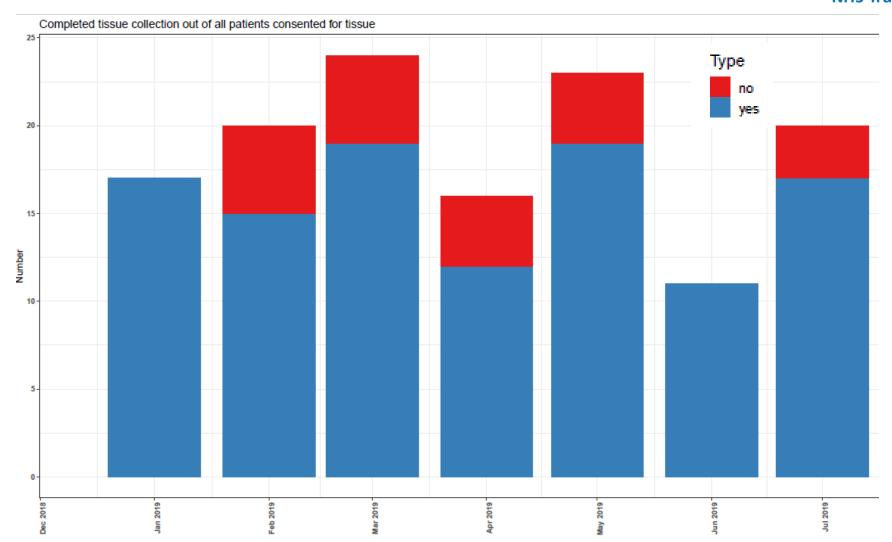


Number to date of Bio Samples within the BBR



NHS Trust

Proportion of Tissue Sample Collection



Types of tissue samples collected and stored within the BBR



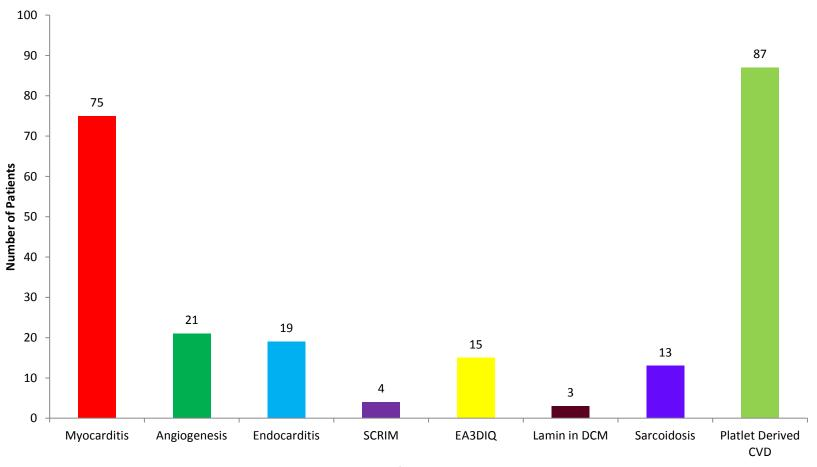
Type of Tissue	Condition
Left Atrial Appendage	Wet
Left Atrial Appendage	Dry
Left Atrial Appendage	Fat
Right Atrial Appendage	Wet
Right Atrial Appendage	Dry
Right Atrial Appendage	Fat
Epicardial Fat	Wet
Epicardial Fat	Dry
Pericardial Fat	Wet
Pericardial Fat	Dry
Subcutaneous Fat	Wet
Subcutaneous Fat	Dry
Mediastinal Fat	Wet
Mediastinal Fat	Dry

Ascending Aorta	Wet
Ascending Aorta	Dry
Descending Aorta	Wet
Descending Aorta	Dry
Aortic Arch	Wet
Aortic Arch	Dry
Abdominal Aorta	Wet
Abdominal Aorta	Dry
Aortic Root	Dry
Aortic Aneurism	Wet
Aortic Aneurism	Dry
Abdominal Aortic Aneurism	Wet
Abdominal Aortic Aneurism	Dry
Mitral Valve	Wet
Mitral Valve	Dry
Mitral Valve Cordage	Wet
Mitral Valve Cordage	Dry
Aortic Valve	Wet
Aortic Valve	Dry
Aortic Valve Leaflet	Dry

Wet
Dry
Wet
Dry
Dry
Wet
Dry
Wet



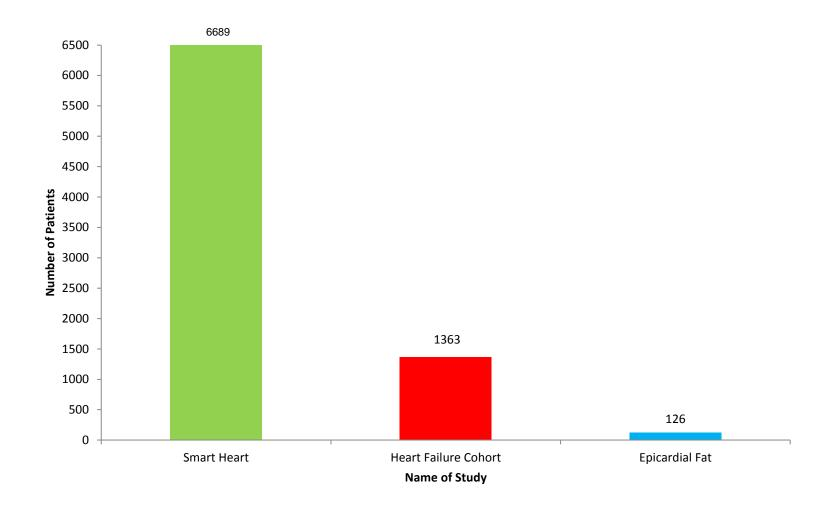
Patient sub-study recruitment by PhD students, supported through the BBR



Name of Sub-Study Project



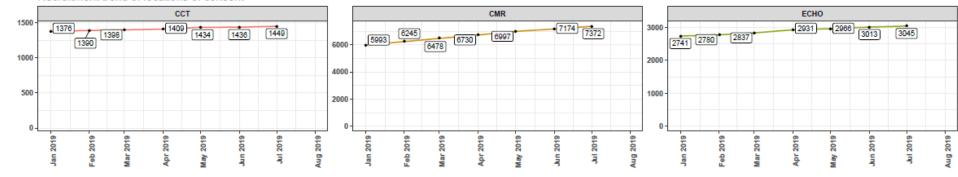
Large scale sub-study recruitment



Trends in Recruitment locations

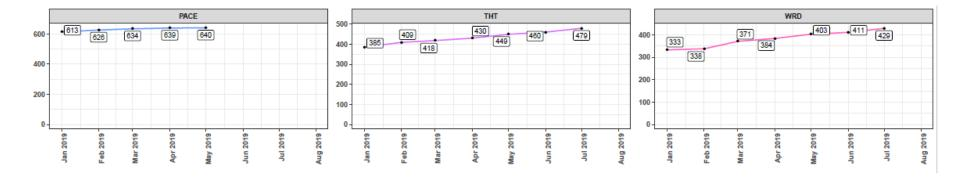


Recruitment trend of locations of consent



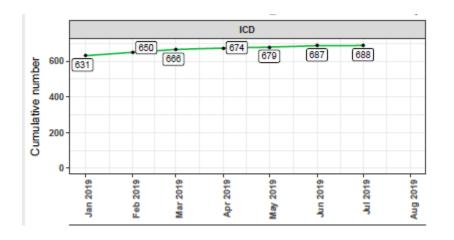
Trends in Recruitment locations

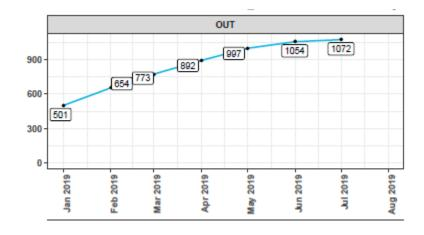




Trends in Recruitment locations





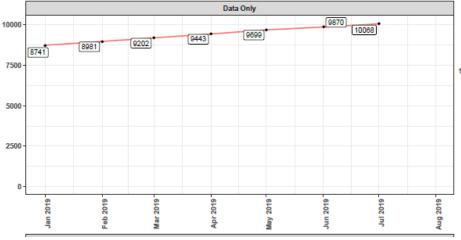


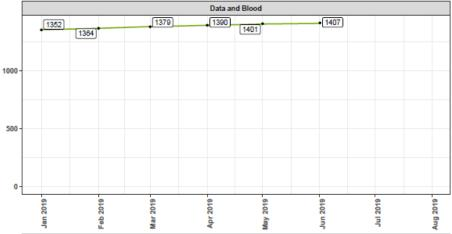
Cardiac MRI and Respective Stratum



Recruitment trend of consent types for participants with CMR studies

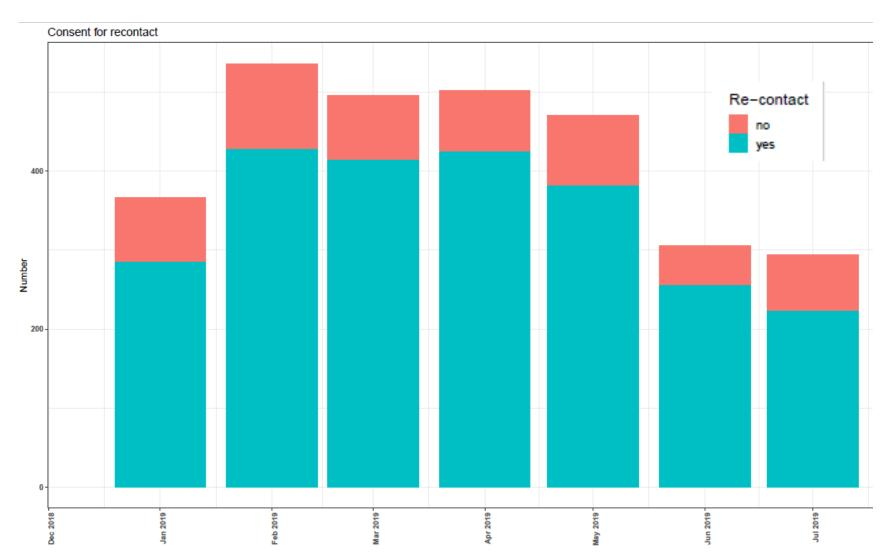
'Data Only' N = 10100; 'Data and Blood' N = 1407; 'Data, Blood and Tissue' N = 74; 'Data and Tissue' N = 8





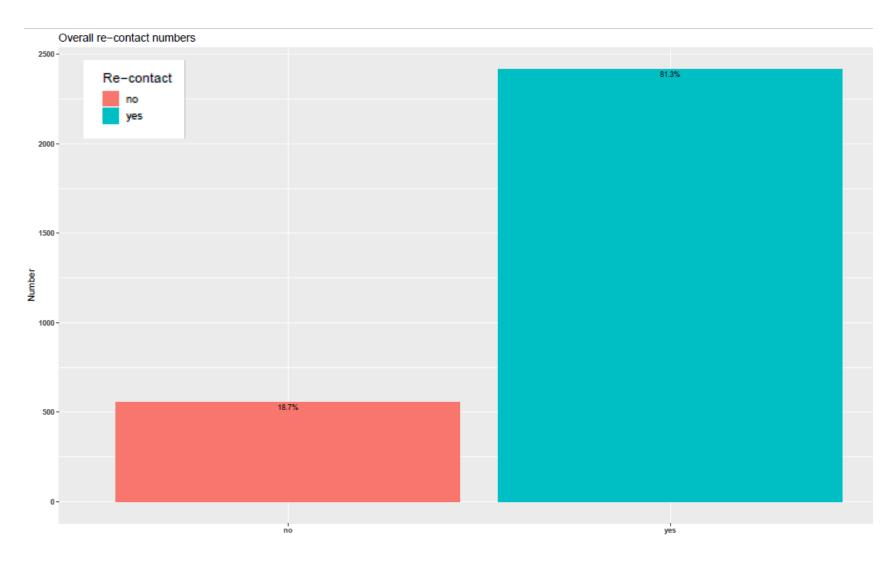
Trends in Consent to be Re-Contacted





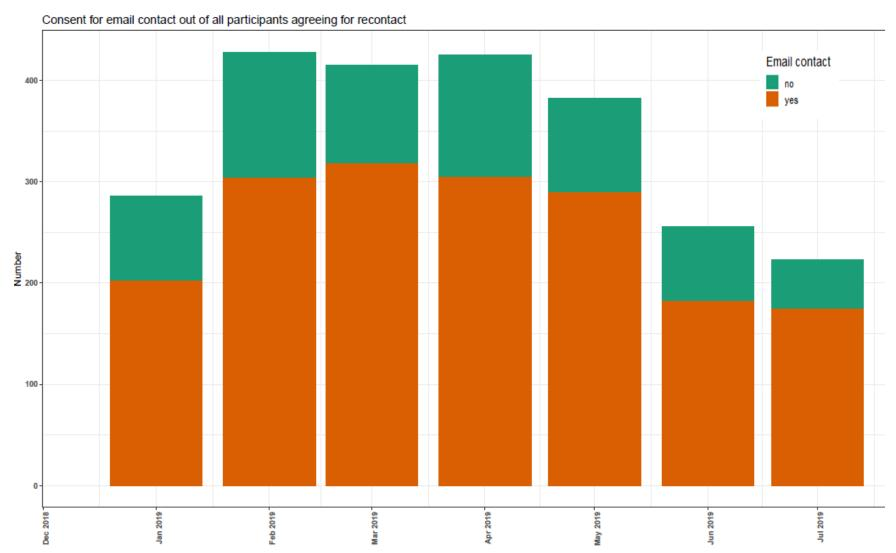


Proportion of Patients Consented for Re-Contact Barts Health



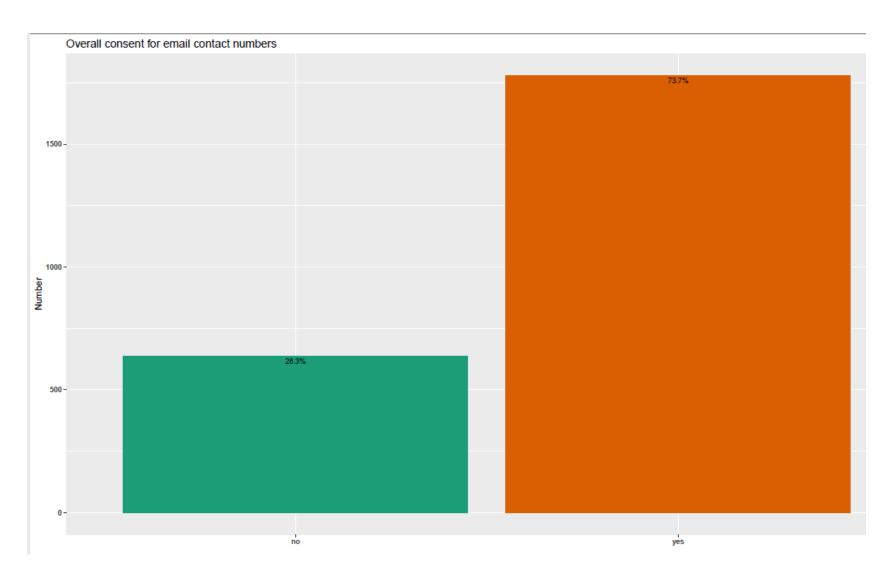


Trends in Patients Consenting to E-Mail Contact



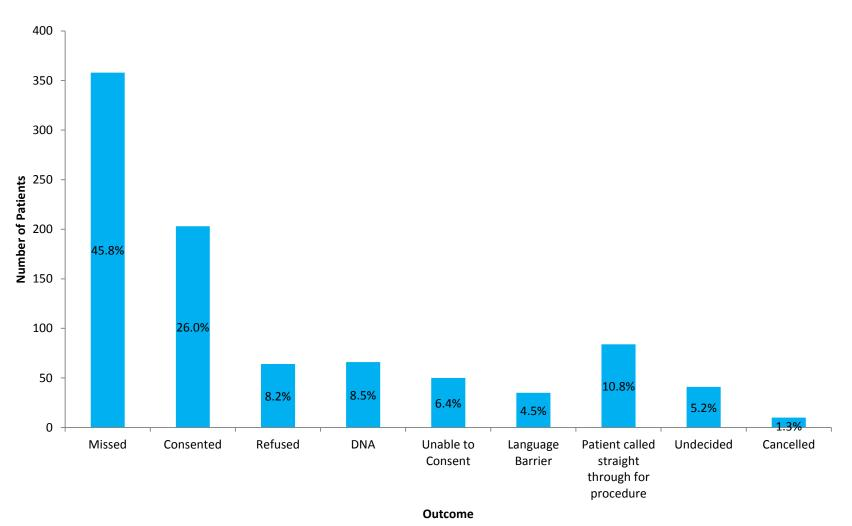
Future Contact Via E-Mail







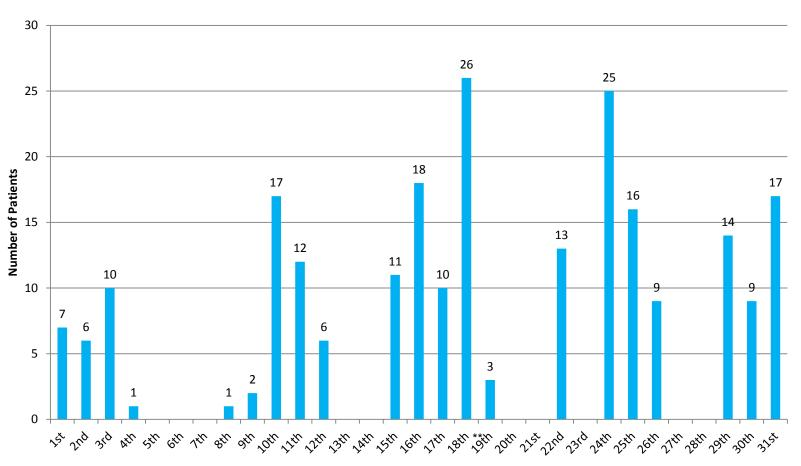
Proportion of Cardiac Imaging Patients Recruited







Patients Missed as Out of Hours in the Cardiac Imaging Unit July 2019



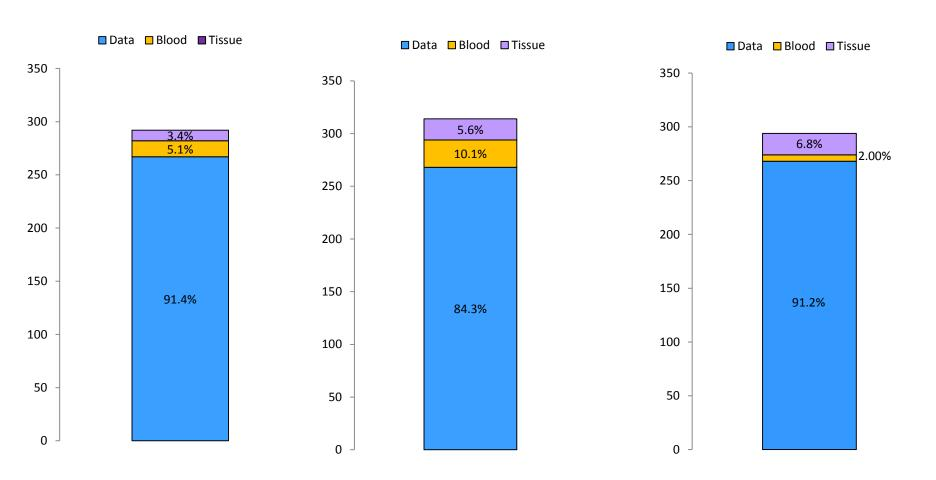
Ratio of Data, Blood and Tissue for three consecutive months



May 2019

June 2019

July 2019





Overall Ratio of Data, Blood and Tissue

