

October 2019 Newsletter

Contributors: Maudrian Burton, Sabit Miah, Noshin Farzana Chowdhury and Researchers





Barts Health

Information

Bart's BioResource (BBR) news and views is a monthly newsletter that showcases our research recruitment for the different layers of consent (data, biosamples, tissue donation \pm future contact) and our key locations where consenting currently takes place.

The *BBR* newsletter shares information on new sub project developments and also provides patient and staff feedbacks relevant to our research project.

The *BBR* can often support disease specific research projects and questions. If you would like to find out more or have any comments on this newsletter, please contact <u>maudrian.burton1@nhs.net</u>

Access to the project can be obtained by completing the below link https://redcaphh.c-cloudservices.net/surveys/?s=yzBAF4pBrY



Patient Feedback



Anonymous participant

"If it is for research purposes then why not"

Anonymous participant

"Thank you for your help today, and I am more than happy to help you with your research."



Staff Feedback



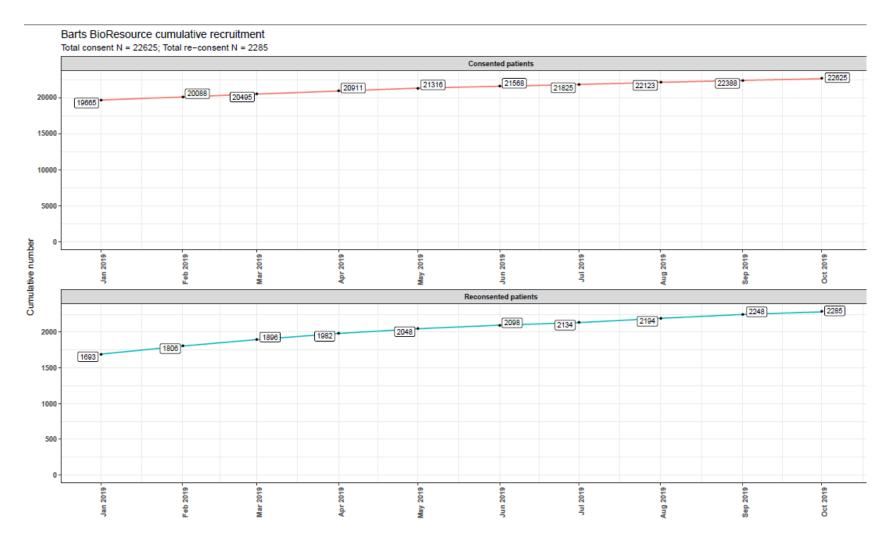
"The patients were impressed with how fast they had their procedure and this is down to your help in the initial stage. We appreciate your support in this department."

Anonymous member of staff



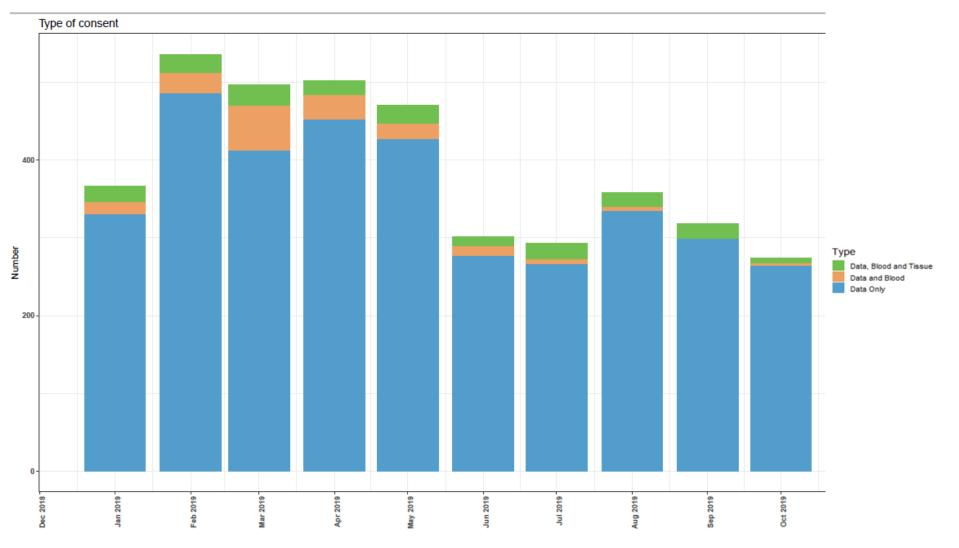
Barts Bi@Resource Cumulative Recruitment





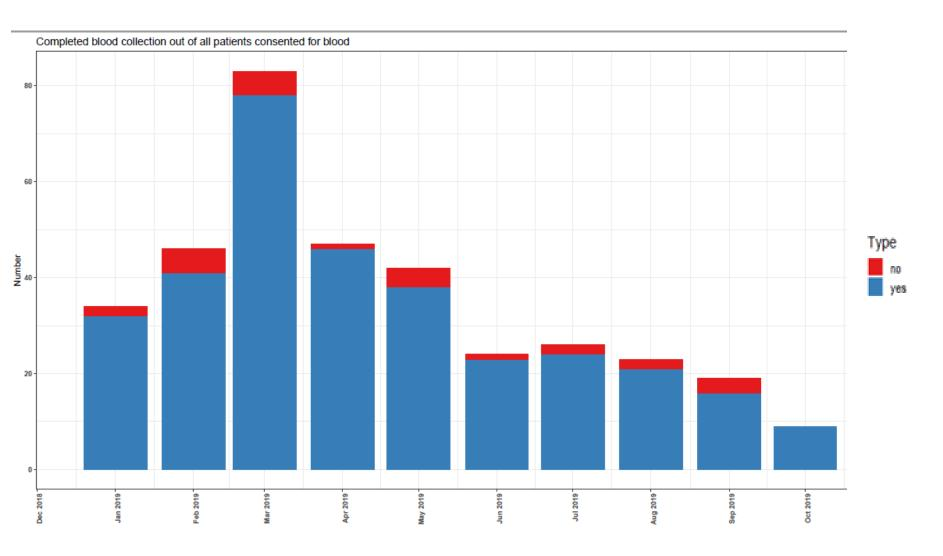
Recruitment to Respective Stratums





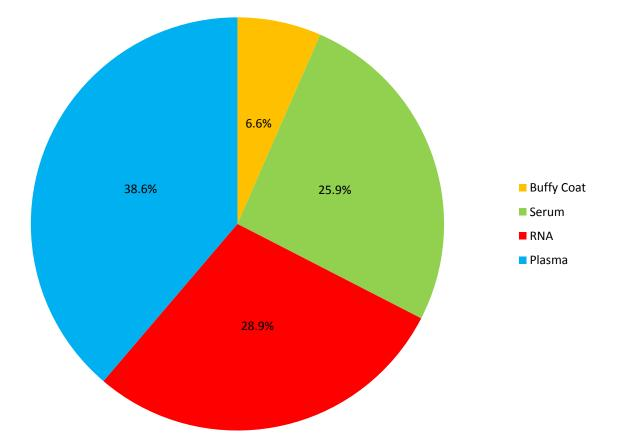
Proportion of Blood Sample Collection





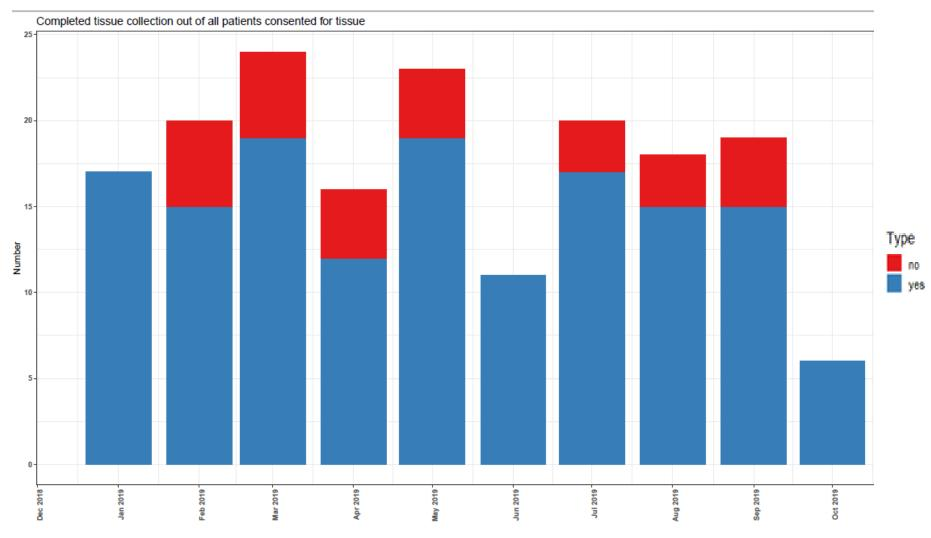
Number to date of Bio Samples within the BBR





Barts Big Resource Proportion of Tissue Sample Collection





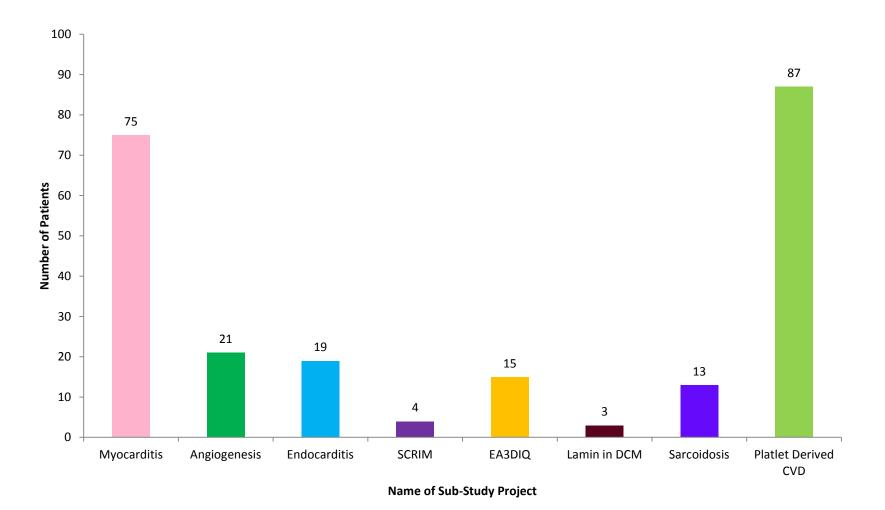
Types of tissue samples collected and stored within the BBR



Type of Tissue	Condition
. He as movie	
Left Atrial Appendage	Wet
Left Atrial Appendage	Dry
Left Atrial Appendage	Fat
Right Atrial Appendage	Wet
Right Atrial Appendage	Dry
Right Atrial Appendage	Fat
Epicardial Fat	Wet
Epicardial Fat	Dry
Pericardial Fat	Wet
Pericardial Fat	Dry
Subcutaneous Fat	Wet
Subcutaneous Fat	Dry
Mediastinal Fat	Wet
Mediastinal Fat	Dry
Ascending Aorta	Wet
Ascending Aorta	Dry
Descending Aorta	Wet
Descending Aorta	Dry
Aortic Arch	Wet
Aortic Arch	Dry
Abdominal Aorta	Wet
Abdominal Aorta	Dry
Aortic Root	Dry
Aortic Aneurism	Wet
Aortic Aneurism	Dry
Abdominal Aortic Aneurism	Wet
Abdominal Aortic Aneurism	Dry
Mitral Valve	Wet
Mitral Valve	Dry
Mitral Valve Cordage	Wet
Mitral Valve Cordage	Dry
Aortic Valve	Wet
Aortic Valve	Dry
Aortic Valve Leaflet	Dry

L	
Septum	Wet
Septum	Dry
Ventricular Muscle	Wet
Ventricular Muscle	Dry
Medistinal Lymph Node	Wet
Medistinal Lymph Node	Dry
Left Atrial Wall	Wet
Left Atrial Wall	Dry
Left Ventricle	Wet
Left Ventricle	Dry
Vein	Dry
Vein	Wet
Aneurysm Plaque	
Para-Aortic Lymph Node	Dry
Para-Aortic Lymph Node	Wet
Thymic Tissue with Medistinal Fat	Dry
Thymic Tissue With Medistinal Fat	Wet

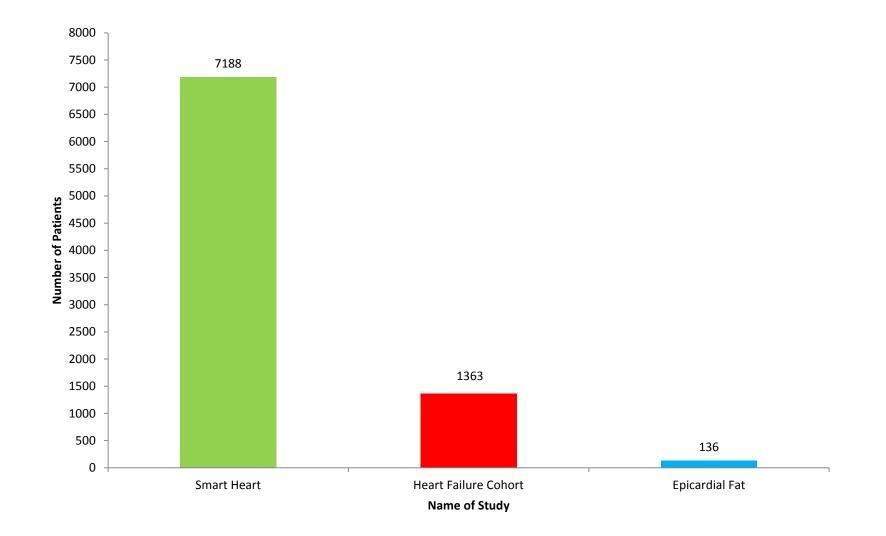
Overall patient sub-study recruitment by PhD students, supported through the BBR





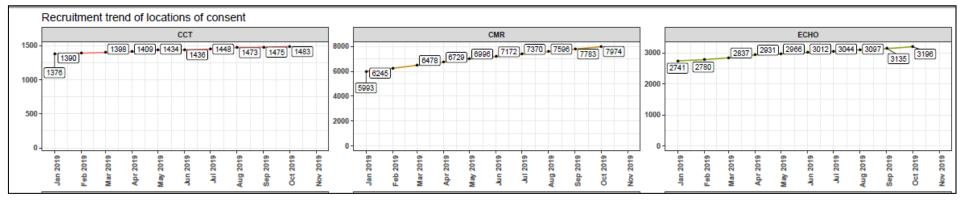
Large scale sub-study recruitment





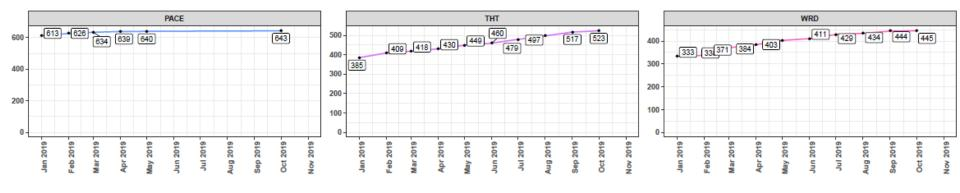
Barts Big Resource Trends in Recruitment locations





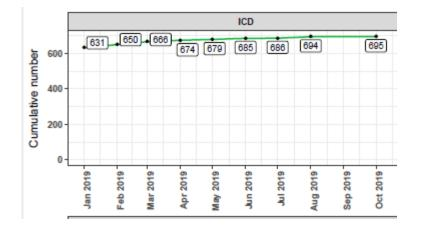
Trends in Recruitment locations

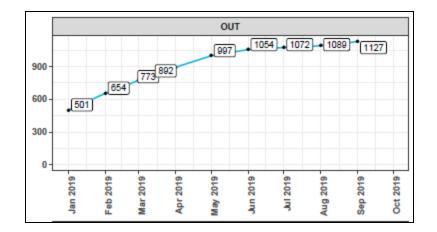




Trends in Recruitment locations

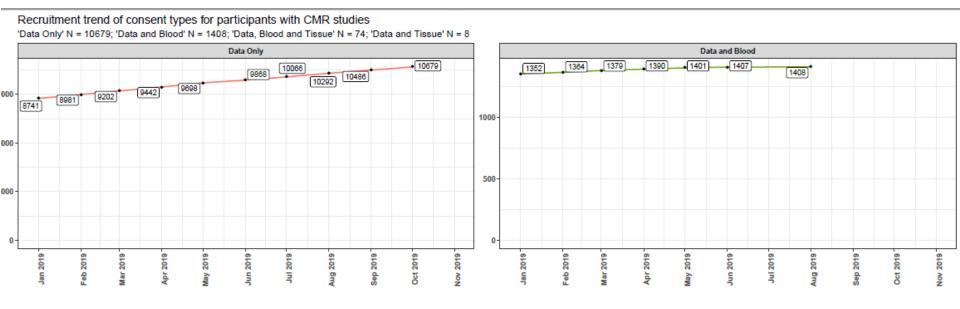






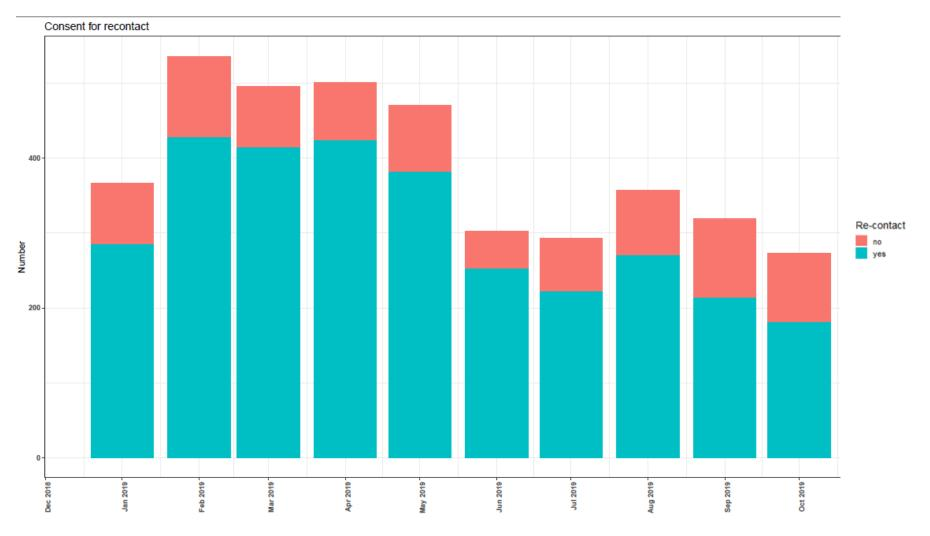
Barts Bi@Resource Cardiac MRI and Respective Stratum



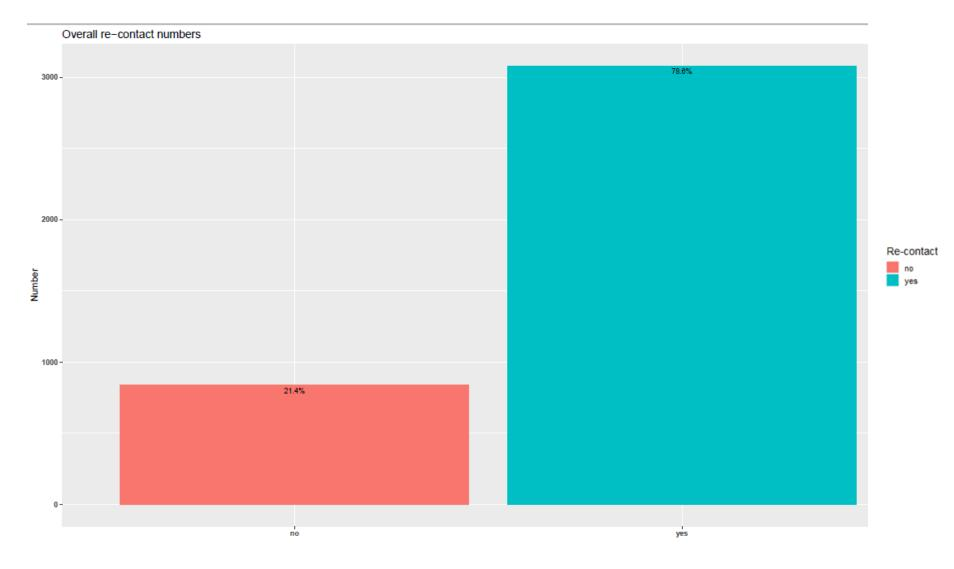


Barts **Bi** Resource **Trends in Consent to be Re-Contacted**



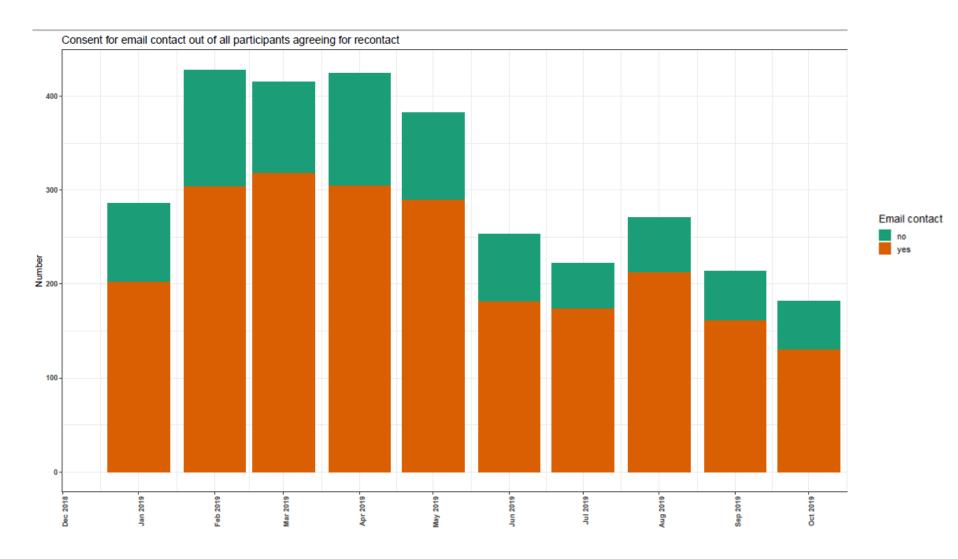


NHS Proportion of Patients Consented for Re-Contact Barts Health



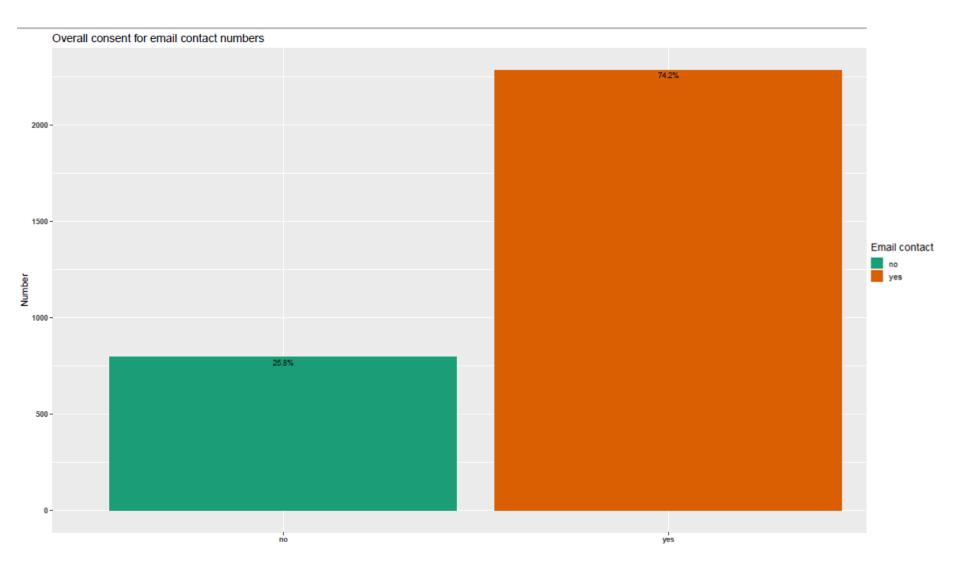
Trends in Patients Consenting to E-Mail Contact



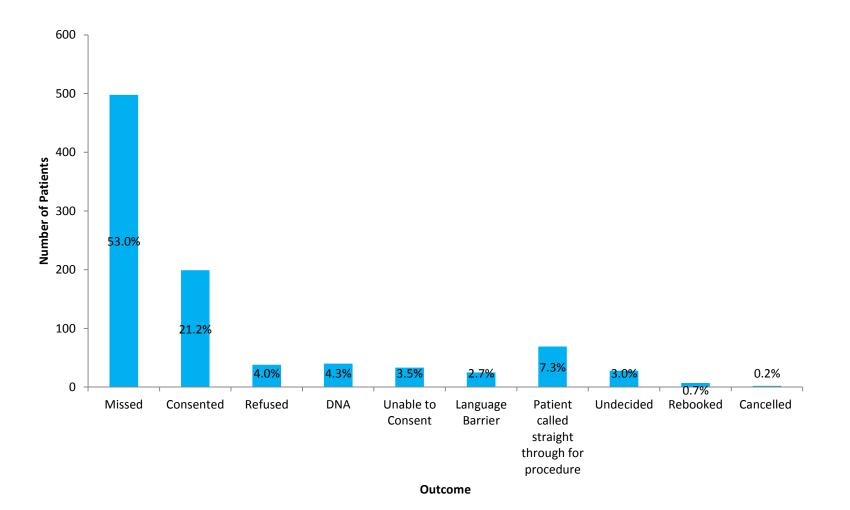


Barts Bi@Resource Future Contact Via E-Mail



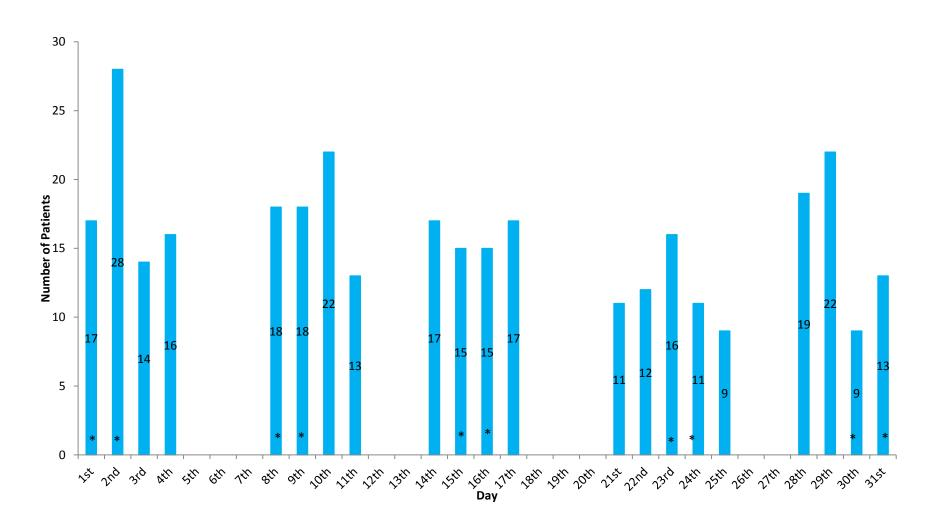








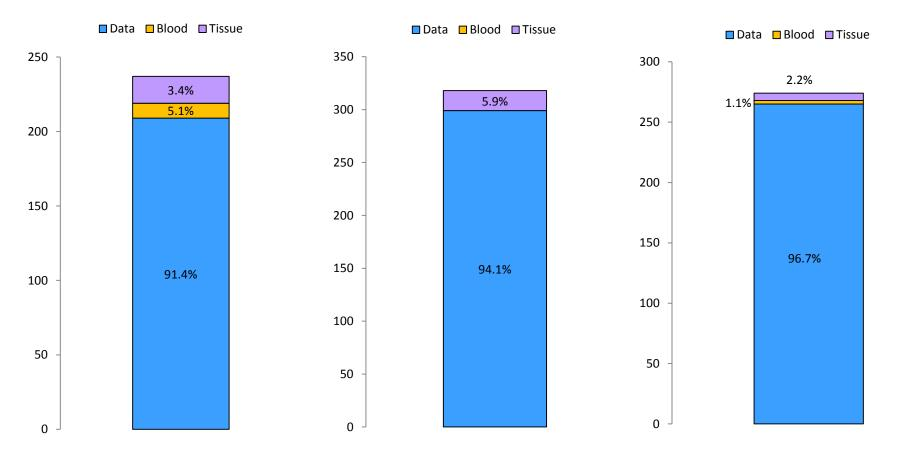
Patients Missed as Out of Hours in the Cardiac Imaging Unit October 2019



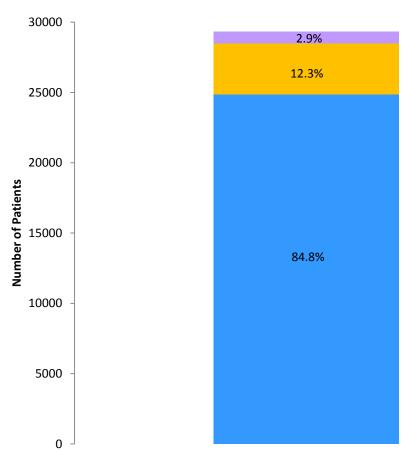
Barts Bi@Resource Ratio of Data, Blood and Tissue for three consecutive months



August 2019September 2019October 2019



Overall Ratio of Data, Blood and Tissue



Data Blood Tissue

